Baumstämmchen mit Mosaik


Instructions No. 3286


Difficulty: Beginner

Working time: 3 Hours

Are you looking for a unique, creative way to decorate your home? Then our DIY project "**Tree trunk with glass block mosaic**" is just the thing for you! These instructions will guide you step-by-step through the process to create a fascinating decorative piece that will not only show off your creative skills but will also be a real eye-catcher in your home. You will learn how to turn a simple pine trunk into an impressive work of art in just a few simple steps. Be inspired by the beauty and versatility of mosaic design and experience the calming effect of creative work.







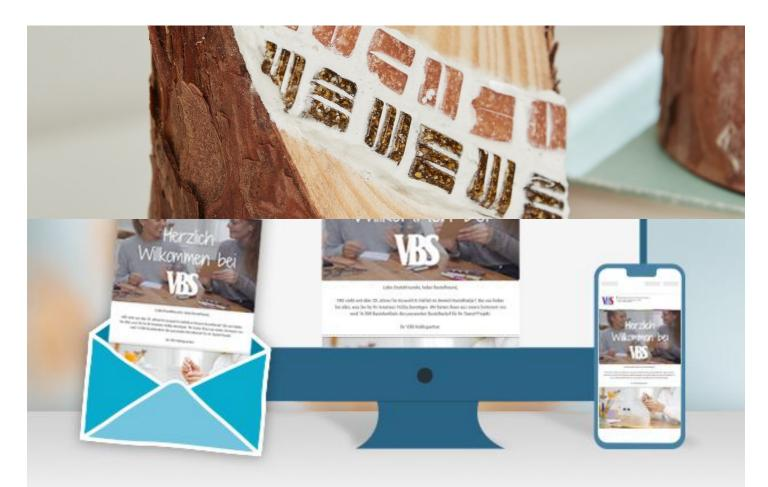




Artdeco glass stone mosaic mix, Colourful-Mix **17,49 €** (1 kg = 17,49 €) RRP 18,99 € Item details

Mosaic ARTDECOR





New instructions Straight to your inbox every week

Register now

Article information:

Article number	Article name	Qty
25814	Artdeco glass stone mosaic mixColourful-Mix	1
25813	Artdeco glass stone mosaic mixNatural-tones	1
24622	VBS Pine tree trunk	1
25426	UHU KRAFT Montage Universal, 200g	1
465755-01	VBS Mosaic-Joint FillerWhite	1
118040	Mosaic joint finish, 100ml	1
131056	VBS Plastic spatula, 5 parts	1
330350	VBS Painting sponges, 3 pieces	1
130370	Mosaic tongs	1
130516	Safety goggles	1