

MEZ GmbH, 2020. All rights reserved.



SIZE Width approx. 15 cm

Length approx. 10 cm

MATERIALS SET A

Schachenmayr Catania, 50 g ball

 Approx. 50 g = 125 m

 Col. 00385 (mint)
 1 ball

 Col. 00253 (jade)
 1 ball

 Col. 00391 (petrol)
 1 ball

MATERIALS SET A

Schachenmayr Catania, 50 g ball

 Approx. 50 g = 125 m

 Col. 00434 (nebel)
 1 ball

 Col. 00435 (rauchgrau)
 1 ball

 Col. 00429 (anthrazit)
 1 ball

1 crochet hook 3.5 mm 1 tapestry needle for weaving in loose threads

GAUGE

Basic pattern with size 3.5 mm needles:

22 st and 21 R = $10 \times 10 \text{ cm}$

BASIC TECHNIQUES Basic pattern:


Multiples of 2 st + 1 tch. Work according to the chart. Work rows 1 to 3 then repeat rows 2 and 3 throughout.

Treble crochet:

Yarn over twice and insert hook in the next stitch of the previous row. There are 4 loops on the hook. Yarn over and draw through the first two loops. There are now just 3 loops on the hook. S10782A-F

Dish cloths

Design: Jennifer Stiller





Recommended Yarn

Yarn over again and draw through 2 of the 3 loops. There are now just 2 loops on the hook. Yarn over one last time and draw through both loops.

INSTRUCTIONS

Ch 30 + 1 tch. Work loosely.

Row 1: work 1 sc in every st, starting with the 1st sc in the 2nd ch from hook, 1 tch, turn over (= 30 st.)

Row 2: \star 1 sl st, 1 tc, rep continuously from \star , finish the row with 2 sl st, 1 tch, turn over = 30 st.

Row 3: 1 sc, then \bigstar skip the sl st and work 2 sc in every tc, rep continuously from \bigstar , finish the R with 1 sc, 1 tch, turn over = 30 st.

Rep rows 2 and 3 continuously and work a total of 21 rows = 30 st.

FINISHING OFF

Continue working around the dish cloth in sc. Ch 1 and work 1 sc in each st/row.

Work 1 sc + 1 ch + 1 sc in 1 st in each corner.

Close the rnd with 1 sl st in the ch at the beginning of the rnd.

For the hanging loop, ch 14 and attach to the dish cloth next to the foundation chain with 1 sl st and 1 st.

Ch 1, then work back along the foundation ch with sl st. Draw through and weave in all ends with a darning needle. Dampen and block the dish cloth to the right size, and allow to dry.

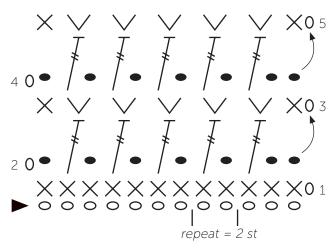


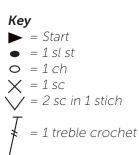
ease review our full terms of use of this pattern on our website. Copyright MEZ GmbH, 2020.

schachenmayr.com



Chart

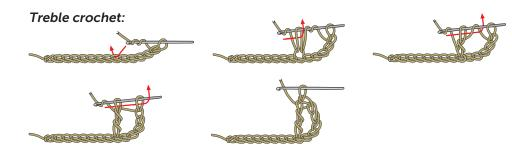




ABBREVIATIONS (US)

st	= stitch

- sc = single crochet
- sl st = slip stitch
- ch = chain
- dc = double crochet
- st(s) = stitch(es) rnd(s) = round(s)





schachenmayr.com

Please review our full terms of use of this pattern on our website. © Copyright MEZ GmbH, 2020.

۹EZ GmbH · Hauptstraße 78 · D-79336 Herbolzheim, Germany · www.schachenmay

